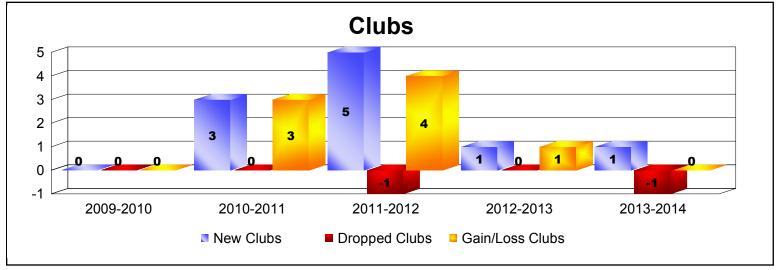
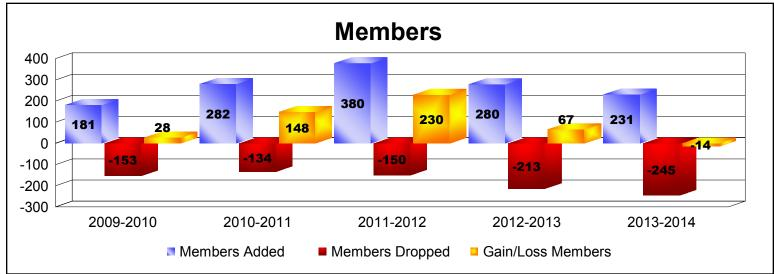
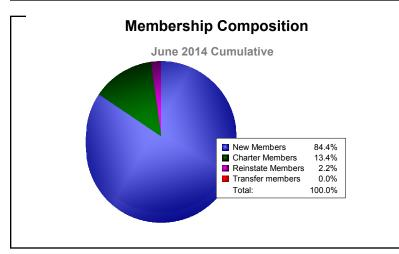
District LA 5

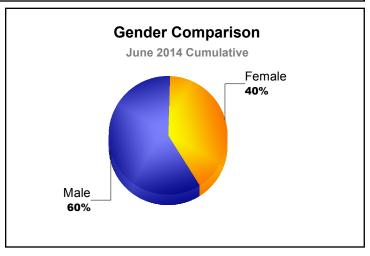
As of June 2014 Cumulative

Year	New Clubs	Dropped Clubs	Gain/ Loss Clubs	New Members	Charter Members	Reinstate Members	Transfer Members	Total Member Added	Total Members Dropped	Gain/ Loss Members
2009-2010	0	0	0	178	0	3	0	181	-153	28
2010-2011	3	0	3	186	84	11	1	282	-134	148
2011-2012	5	-1	4	189	189	2	0	380	-150	230
2012-2013	1	0	1	193	84	1	2	280	-213	67
2013-2014	1	-1	0	195	31	5	0	231	-245	-14
Average	2	0	2	188	78	4	1	271	-179	92









MBR0065 Page 1 of 1 9/2/2014 12:29:12PM